Results of Consumer Confidence Survey November 2017

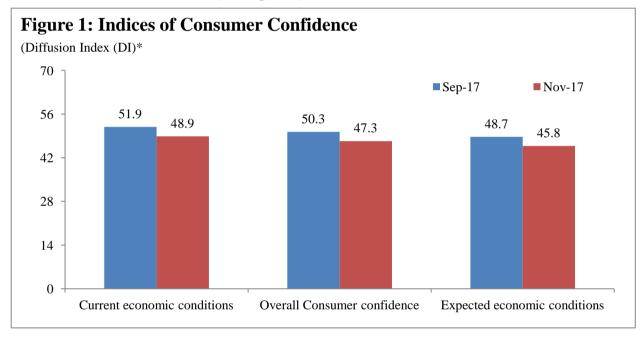
Consumer Confidence Survey (CCS) is a stratified random telephone survey of households across Pakistan. Launched in January 2012 and having a two-monthly frequency, the survey is conducted by the Institute of Business Administration (IBA), Karachi and the State Bank of Pakistan (SBP). This exercise was conducted during the afternoon hours of 1st-4th November 2017 and 1,768 households were surveyed.

Disclaimer: The results of these surveys are disseminated for general information only. These are opinions of households and may not be considered either as SBP views or as endorsement by SBP.

Overview

The main results of November 2017 survey are summarized below:

- a) Overall <u>Consumer Confidence Index</u> (CCI) decreased by 5.91%, whereas <u>Overall Inflation</u> <u>Expectations</u> increased by 1.24% compared to the previous survey conducted in September 2017;
- b) The decrease in CCI is attributed to both current economic conditions index (CEC), which decreased by 5.80 percent, and expected economic conditions index (EEC) that recorded a decline of 6.03 percent from its value in the previous survey (see **Table 1**);
- c) The survey shows that inflation expectations regarding all the sub-categories except food have increased in November 2017 (see **Figure 5**).



^{*}Where DI ranges from 0 to 100; interpretation of which is as follows:1

DI > 50 indicates that Positive views are more than Negative views;

DI = 50 indicates that Positive views and Negative views are equal;

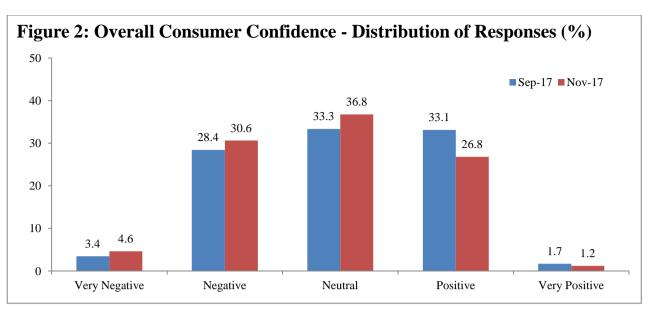
 $\mathrm{DI} < 50$ indicates that Positive views are less than the Negative views.

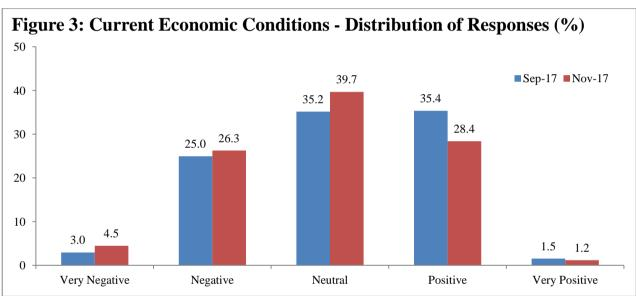
Table 1: Consumer Indices - Diffusion

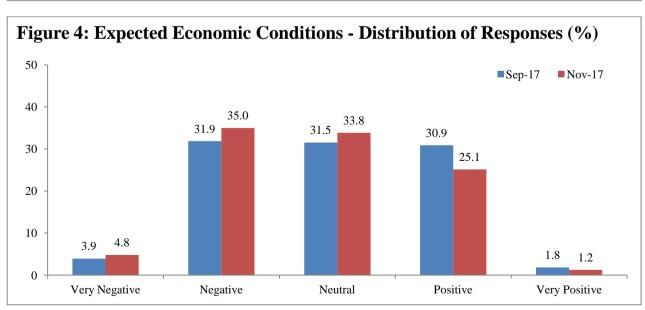
Month	17 -J ul	17-Sep	17-Nov
CEC	48.7	51.9	48.9
CCI	47.7	50.3	47.3
EEC	46.7	48.7	45.8

For queries & feedback: sbp.surveys@sbp.org.pk

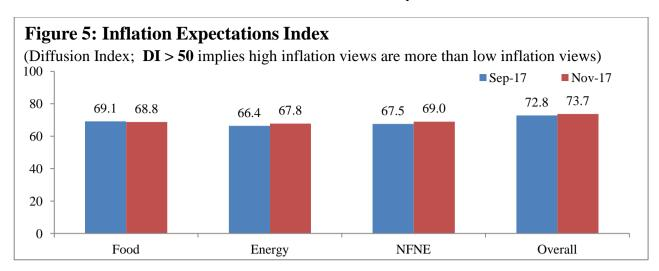
¹ See Annexure for the methodology of the index computation







Results of Consumer Confidence Survey November 2017



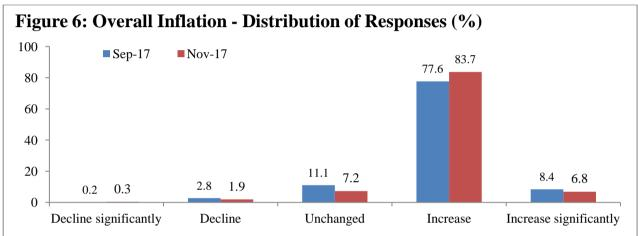


Table 2: Inflation Expectations by Group

Diffusion Index	Jul-17	Sep-17	Nov-17	
Overall	70.54	72.80	73.71	
Food Inflation	68.08	69.12	68.77	
Energy Inflation	64.83	66.36	67.76	
NFNE Inflation	66.53	67.55	68.98	

Table 3: Other Highlights

Diffusion Index	17-Jul	17-Sep	17-Nov
Unemployment	65.19	64.47	65.85
Interest rate	61.15	62.86	60.18
Income a year later	58.70	61.21	57.09
Suitability of time in the next six months to purchase durable items	44.14	46.34	44.16
Suitability of time in the next six months to purchase a car	43.88	45.84	44.69
Suitability of time for purchasing a house today	43.14	46.04	44.64
Outlook for better financial conditions of households in next six months	54.48	57.59	54.05

For detail data of the survey visit SBP website: http://dsqx.sbp.org.pk/ccs/index.php

Results of Consumer Confidence Survey November 2017

Annexure: Computation of Diffusion Index

The perceptions of consumers about the economy are presented through four composite indices:

- (i) **Current Economic Conditions (CEC)** index, which is the average of diffusion indices of the following three questions:
 - a) آپ اور آپ کے گھر والوں کے مالی حالات پچھلے چھ ماہ کے مقابلے میں آج کیسے بیں؟

 How do you assess present financial position of your family compared to the last six months?
 - b) ملک کے عام معاشی حالات پچھلے چھ ماہ کے مقابلے میں آج کیسے ہیں؟ How do you assess present general economic condition of the country compared to the last six months?
 - c) جھ ماہ کے مقابلے میں یہ وقت کیسا ہے؟

 In your opinion, compared to the last 6 months, how do you see the current time for buying durable goods such as furniture, refrigerator, television etc.?
- (ii) **Expected Economic Conditions (EEC)** index; which is the average of diffusion indices of the following three questions:
 - a) آپ کے خیال میں آج سے چھ ماہ بعد آپ اور آپ کے گھر والوں کے مالی حالات کیسے ہوں گئے؟ How do you expect your financial position to change over the next six months from now?
 - b) آج کے مقابلے میں اگلے چھ ماہ کے دوران ملک کے عام معاشی حالات کیسے رہیں گے؟

 How do you expect general economic conditions in the country to develop over the next six months from now?
 - c) آج کے مقابلے میں اگلے چھ ماہ کے دوران بیروزگاری What do you think unemployment over the next six months from now?
- (iii) **Consumer Confidence Index (CCI)**; which is the average of CEC and EEC, as above.
- (iv) Inflation Expectations Index (IEI); which is the diffusion index of the following question about prices: آج کے مقابلے میں اگلے چھ ماہ کے دوران عام استعمال کی چیزوں کی قیمتیں

 How do you expect that prices in general will develop over the next six months from now?

Rotating Panel:

The sample of the survey consists of a rotating panel with 33 % of respondents are those households which were surveyed six months earlier, while the remaining 67 % are the fresh. The stratification scheme of the survey is implemented in rotating panel too.

Index Calculation**

SBP reports results of households, businesses and other perception surveys in the form of Diffusion Index (DI). The Diffusion Index shows the general tendency of respondents about a certain aspect of a particular survey. The questionnaire for this survey offers five types of options to the respondents for each question.

- (i) PP= Increase/improve significantly;
- (ii) P = Increase/improve;
- (iii) E = Unchanged/neutral;
- (iv) N = decline /deteriorate; and
- (v) NN = decline/deteriorate significantly.

On the basis of these five options, the Diffusion Index is computed in the following two steps:

Step 1: Net Response (NR) is computed as below:

 $NR = (1.00*PP) + (0.50 \times P) + (-0.50 \times N) + (-1.00*NN).$

Step 2: Diffusion Index (DI) is computed as follows:

DI = (100 + NR) / 2

Where DI ranges from 0 to 100; interpretation of which is as follows:

DI > 50 indicates that Positive views are more than Negative views;

DI = 50 indicates that Positive views and Negative views are equal;

DI < 50 indicates that Positive views are less than the Negative views.

**For references see:

 $1) \ OECD \ (2003); \ Business \ Tendency \ Surveys \ A \ Handbook; \ Statistics \ Directorate, OECD; \ \underline{https://www.oecd.org/std/leading-indicators/31837055.pdf}$

2) European Commission (2014); The joint harmonised eu programme of business and consumer surveys: User Guide; March; http://ec.europa.eu/economy_finance/publications/.